

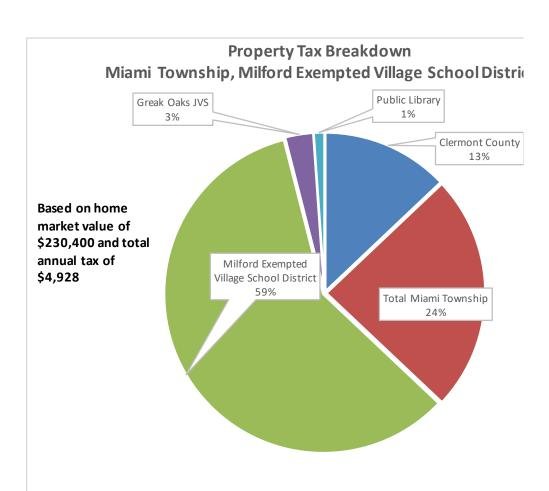
## **Property Taxes: Miami Township Breakdown**

Breakdown of every \$100 in property taxes paid to Miami Township.



# Clermont County Miami Township, Milford Exempted Village School District 18-25-17J-172

	Tax Year 2019 Collection Year	
	2020	
Approx. Market Value	230,400	
times 35%	0.35	
Assessed Value	80,640	
times Gross Tax Rate	0.12291	
Gross Tax	9,911.46	
times reduction factor	0.437743992	
Reduction Amount	4,338.68	
Effective Tax	5,572.78	
Less Owner Occupancy Credit	(129.04)	
Less Non Business Credit	(516.16)	
Net Annual Tax	\$ 4,928	
Tax Distribution Breakdown		
Clermont County	637.47	12.94%
Twp General Fund	57.99	4.88%
Twp Fire/EMS	200.43	16.87%
Twp Safety Services	539.42	45.41%
Twp Park	65.64	5.53%
Twp Road and Bridge	101.48	8.54%
Twp Police	150.53	12.67%
Twp Street Levy	72.44	6.10%
Total Miami Township	1,187.93	24.11%
Milford Exempted Village School D	i: 2,906.02	58.97%
Greak Oaks JVS	141.61	2.87%
Public Library	54.54	1.11%
Net Annual Tax		



NOTE: This example is based on a home valued at \$230,200. The median home value in Miami Township is \$225,000.

## Clermont County Miami Township, Loveland City School District 17-54-05A-013

	Tax Year 2019 Collection Year 2020	
Approx. Market Value	226,000	
times 35%	0.35	
Assessed Value	79,100	
times Gross Tax Rate	0.12399	
Gross Tax	9,807.61	
times reduction factor	0.418416993	
Reduction Amount	4,103.67	
Effective Tax	5,703.94	
Less Owner Occupancy Credit	(122.63)	
Less Non Business Credit	(490.56)	
Less Non Business Credit  Net Annual Tax	, ,	
	, ,	
	, ,	
Net Annual Tax	, ,	12.29%
Net Annual Tax  Tax Distribution Breakdown  Clermont County  Twp General Fund	\$ 5,091	12.29% 4.88%
Tax Distribution Breakdown Clermont County Twp General Fund Twp Fire/EMS	625.52 56.90 196.67	4.88% 16.87%
Tax Distribution Breakdown Clermont County Twp General Fund Twp Fire/EMS Twp Safety Services	625.52 56.90 196.67 529.30	4.88% 16.87% 45.41%
Tax Distribution Breakdown Clermont County Twp General Fund Twp Fire/EMS Twp Safety Services Twp Park	625.52 56.90 196.67 529.30 64.41	4.88% 16.87% 45.41% 5.53%
Tax Distribution Breakdown Clermont County Twp General Fund Twp Fire/EMS Twp Safety Services Twp Park Twp Road and Bridge	625.52 56.90 196.67 529.30 64.41 99.58	4.88% 16.87% 45.41%
Tax Distribution Breakdown Clermont County Twp General Fund Twp Fire/EMS Twp Safety Services Twp Park Twp Road and Bridge Twp Police	625.52 56.90 196.67 529.30 64.41	4.88% 16.87% 45.41% 5.53%
Tax Distribution Breakdown Clermont County Twp General Fund Twp Fire/EMS Twp Safety Services Twp Park Twp Road and Bridge	625.52 56.90 196.67 529.30 64.41 99.58	4.88% 16.87% 45.41% 5.53% 8.54%
Tax Distribution Breakdown Clermont County Twp General Fund Twp Fire/EMS Twp Safety Services Twp Park Twp Road and Bridge Twp Police	625.52 56.90 196.67 529.30 64.41 99.58 147.70	4.88% 16.87% 45.41% 5.53% 8.54% 12.67%
Tax Distribution Breakdown Clermont County Twp General Fund Twp Fire/EMS Twp Safety Services Twp Park Twp Road and Bridge Twp Police Twp Street Levy	625.52 56.90 196.67 529.30 64.41 99.58 147.70 71.08	4.88% 16.87% 45.41% 5.53% 8.54% 12.67% 6.10%

Net Annual Tax \$

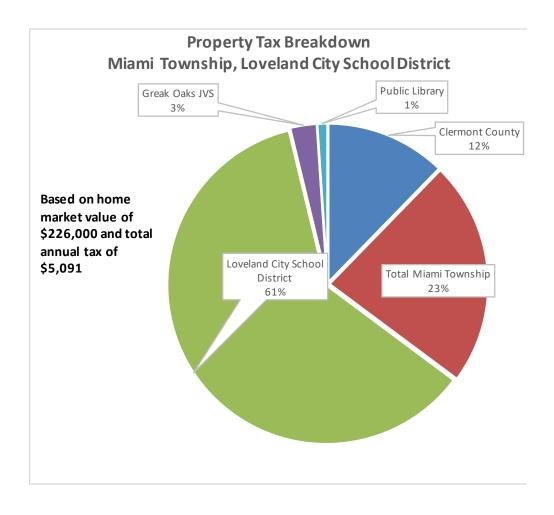
53.50

5,091

1.05%

100.0%

**Public Library** 



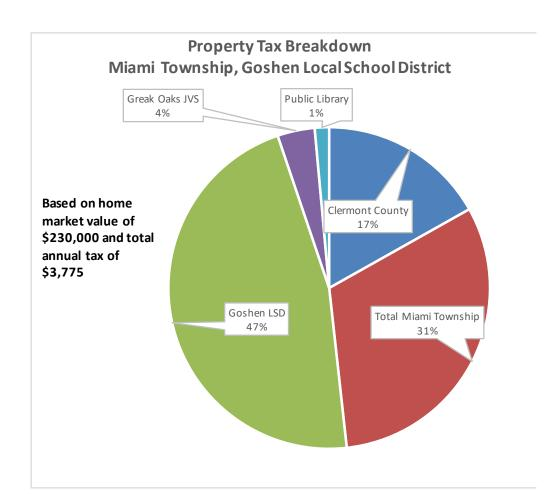
NOTE: This example is based on a home valued at \$226,000. The median home value in Miami Township is \$225,000.

## Clermont County Miami Township, Goshen Local School District 16-54-17B-003

	Tax Year 2019 Collection Year
	2020
Approx. Market Value	230,000
times 35%	0.35
Assessed Value	80,500
times Gross Tax Rate	0.06981
Gross Tax	5,619.71
times reduction factor	0.242669116
Reduction Amount	1,363.73
Effective Tax	4,255.98
Less Owner Occupancy Credit	(96.13)
Less Non Business Credit	(384.55)
Net Annual Tax	\$ 3,775

#### **Tax Distribution Breakdown**

Clermont County	636.14	16.85%
Twp General Fund	57.87	4.88%
Twp Fire/EMS	200.03	16.87%
Twp Safety Services	538.34	45.41%
Twp Park	65.51	5.53%
Twp Road and Bridge	101.28	8.54%
Twp Police	150.22	12.67%
Twp Street Levy	72.29	6.10%
Total Miami Township	1,185.55	31.39%
Goshen LSD	1,757.68	46.56%
Greak Oaks JVS	141.43	3.75%
Public Library	54.48	1.44%
Net Annual Tax	\$ 3,775	100.0%



NOTE: This example is based on a home valued at \$230,000. The median home value in Miami Township is \$225,000.